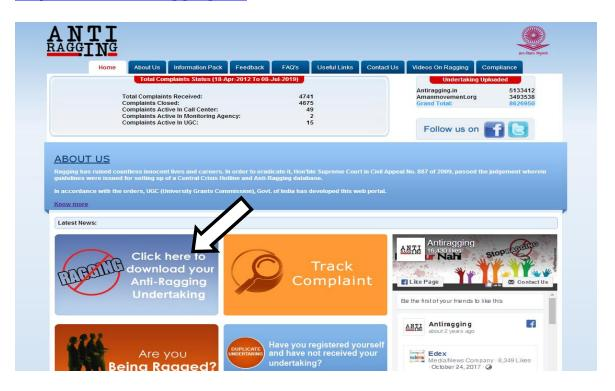
Step by Step Guide On How To Fill An Online Anti Ragging Affidavit

The students are requested to fill the **ONLINE ANTI-RAGGING AFFIDAVIT FORM** in the following manner with the help of Personal computer.

STEP 1: **CLICK** on the below link

http://www.antiragging.in/

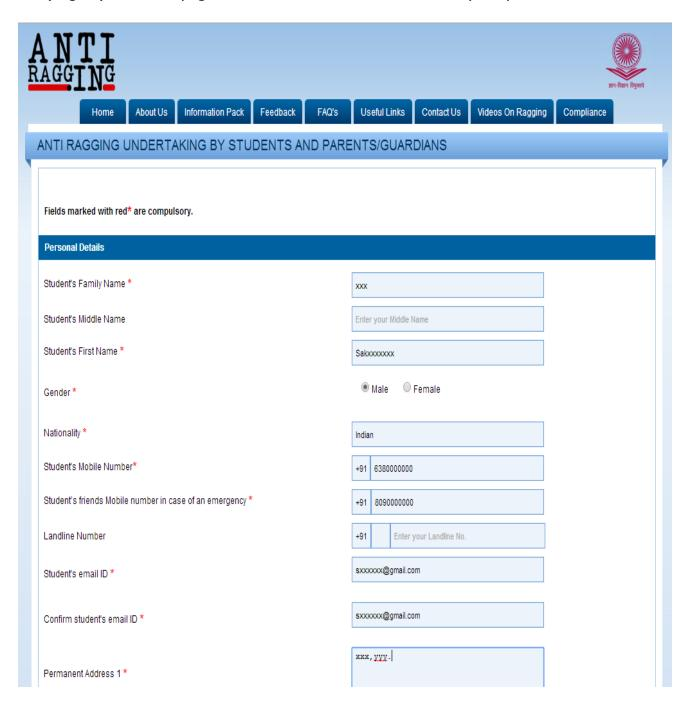


STEP 2: Read the instructions **CLICK** Next



STEP 3: Fill personal details on 5 pages.

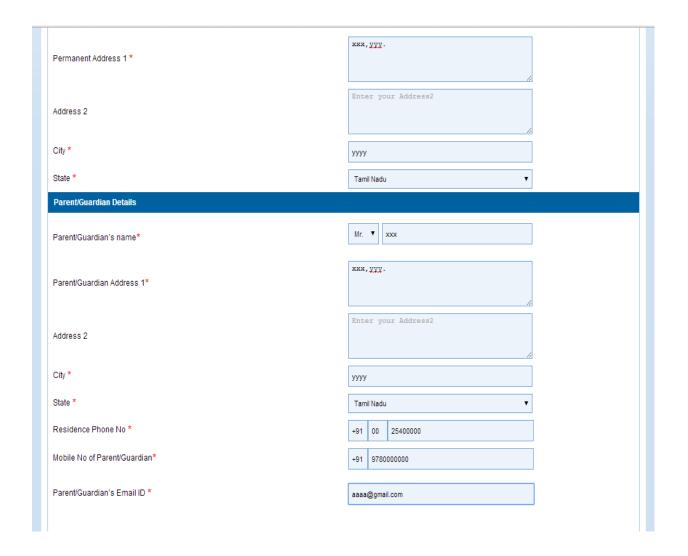
(Page 1) 1. In the page 1/5 - Landline number - Give your parent cell no.



(Page 2) 2. (i) In the page 2/5 Residence Phone no - Give your parent cell no. (ii) Parent/Gaurdian's Email id

Give your friend's

mail id



(Page 3) 3.

(i) In the page 3/5 - Deemed University - Click 'No'

(ii) Principal first name - Saravanakumar

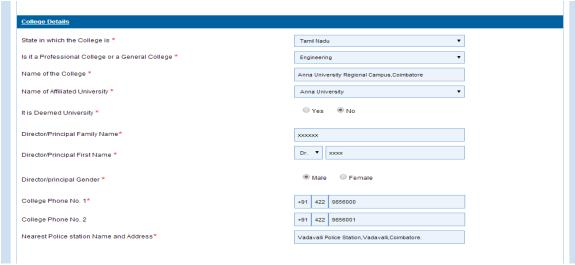
(iii) Principal last name - Muthuramalingam

(iv) College phone no 1 - 0422 2984001

(v) College phone no 2 - 0422 2984002

(vi) Nearest Police station - Vadavalli Police Station, Vadavalli,

Coimbatore - 641 046



(Page 4) 4. Total number of students in your class - ask your class advisor



(Page 5) **Step 4**: **CLICK** SUBMIT



On successful completion, the student will receive a Registration Number by SMS and can also see it on the screen - like 754315 in the previous screen.



 A copy of students Affidavit & a Copy of the Parents Affidavit will be posted on student's Email address automatically.

Take Print Of The Above Affidavit

A student must sign his I her affidavit & request his / her parents I
Guardians to sign their Affidavits and submit the same to The Dean, Anna
University Regional Campus, Coimbatore <u>through respective</u> "CLASS"
ADVISORS.

"DO IT AS EARLIER AND SUBMIT QUICKLY"